

Preserving the Region's Local Street and Road Network







The Setting: San Francisco Metropolitan Region

- Population = 7.1 Mil
- Nine Counties
- ▶ 109 Jurisdictions
- ► 19,000 Miles of Roads
- ► 1,500 Miles of Highway
- 23 Transit Agencies
- Seven Toll Bridges
- ▶ One MPO: MTC



Why is Local Street and Road Maintenance a Regional Concern?

- Biggest & Most Expensive Piece
 - > \$35 \$40 billion replacement value
- Supports All Modes of Transportation
- Seriously Degraded and Facing Steep Decline
- Escalating Costs Jeopardizes Funding for All Transportation Interests

MTC's Regional Streets & Roads Program

- **▶** Three Main Components:
 - ► Tools Software, Training & User Support
 - **▶ Federal Grant Program—PTAP**
 - **Policy**
- Each Component Essential to Program's Success

MTC's Streetsaver®



- Network Level System
- Used by 108 of 109 Bay Area Jurisdictions
- First Developed 20 Years Ago
- Purpose:
 - Document Needs & Conditions
 - **▶** What Do I Fix First?

MTC's Streetsaver®



- Streetsaver® Underlying Philosophy: Keeping Good Roads Good, Costs Less Than Fixing Bad Ones.
- Cost Effectiveness vs. "Worst First"
- Emphasis on Preventive Maintenance
- Right Treatment, Right Road, Right Time

Training & Support

- ► Technical (Software) Support
 - ▶ Hotline
- **▶** Technology Transfers
- **▶** Training Program
 - Distress ID
 - ► PMP Champions
 - Budget Analysis
 - Pavement Management Overview
- Coordination

Pavement Technical Assistance Program (PTAP)

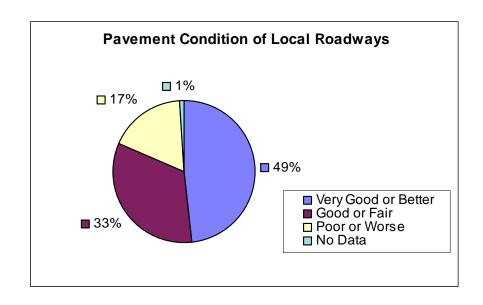
- **▶** Federal Grant Program
- @\$800K Annually
- **▶ 30 Re-Inspections/ Updates Per Year**
- **▶** Ensures MTC Access to Good Data
- ▶ 100% Certification

Policy

- **▶** Condition Summaries
- Needs / Shortfall Assessments
- **Funding**
- Local Streets and Roads
 Committee

Regional Condition Summaries

	Centerline Miles of Local Street & Road Pavement											
	Excellent PCI = 90-100	Very Good PCI = 75-89	Good PCI = 60-74	Fair PCI = 45-59		Very Poor PCI = 0-24	No Data	Totals	Avg. PCI			
Bay Area	2650	5259	2949	2514	1593	1405	2632	19002	64			
Percent	10%	39%	20%	13%	10%	7%	1%	100%	04			



Local Streets & Roads Needs Assessment

- How Much Do We Need to Spend to Maintain the Street and Road Network?
 - Pavement Reconstruction, rehabilitation and preventive maintenance of the street surface and/or sub-grade.
 - Non-Pavement –All of the items in addition to pavement that are necessary for a functioning street & road network
- Exclusive Use of Streetsaver® in the Region Makes This Easy

Local Streets & Roads Needs Assessment

25-Year Local Street & Road Shortfalls

Jurisdiction	Total Need		Revenue		Shortfalls		
Alameda	\$	3,211,497,606	\$	1,837,608,171	\$	1,373,889,435	
Contra Costa	\$	2,575,509,231	\$	1,285,503,979	\$	1,290,005,252	
Marin	\$	1,169,630,529	\$	486,827,532	\$	682,802,997	
Napa	\$	866,252,240	\$	317,247,354	\$	549,004,886	
San Francisco	\$	2,268,882,679	\$	1,065,156,075	\$	1,203,726,604	
San Mateo	\$	2,325,103,049	\$	1,081,589,012	\$	1,243,514,038	
Santa Clara	\$	4,372,399,438	\$	2,391,317,434	\$	1,981,082,004	
Solano	\$	1,387,724,521	\$	369,740,349	\$	1,017,984,172	
Sonoma	\$	2,214,831,687	\$	642,751,396	\$	1,572,080,291	
Total	\$	20,391,830,980	\$	9,477,741,301	\$	10,914,089,680	

Funding Policy

- Regional Policy -- "Fix it First"
- Regional Funds Conditioned on Performance
 - PMP Certification
 - ► Projects Recommended by Streetsaver®
 - Performance Based Allocation Formula

Funding Policy

- Allocation Formula
 - ▶ 31% Population
 - > 31% Miles
 - > 31% Shortfall
 - > 7% Preventive Maintenance Performance
- Performance Score Determined from Streetsaver® Data
 - PM Score = Recommended PM vs. Actual PM

Local Streets & Roads Committee

- Regional Public Works Officials
- Advises MTC on Policy
- Advocates for Better Funding
- Works to Improve Project Delivery
- Encourages Best Practices Among Peers

Conclusion

Maintenance Funding Will Never Be Sufficient

A Regional, Concerted Effort to Improve Maintenance Practices is Needed to Make A Difference

A Multi-Faceted Regional Program Dedicated to Local Streets & Roads Will Yield Long Term Benefits

Conclusion

Metropolitan Transportation Commission:

www.mtc.ca.gov

MTC Pavement Management:

www.mtcpms.ca.gov

Questions?