|                        | -       |
|------------------------|---------|
| AAOU                   |         |
|                        |         |
|                        |         |
| THE MOICE OF TRANSDORD | ATIO    |
| THE VOICE OF THOMSHOP  | - ALLIC |

International Con

UirginiaTech









Memational Contellence unssels lichtpat **Innovative Approach to** the Development of a **Strategic Plan for the Alaska Highway** 

> Gary Ruck, P. Eng. Senior Asset Manager Tetra Tech



complex world CLEAR SOLUTIONS

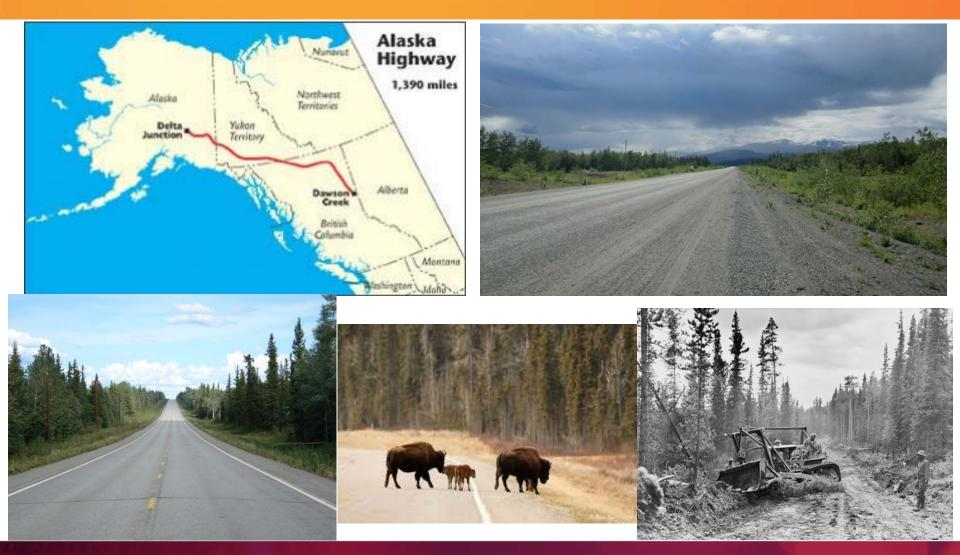
# **Presentation Agenda**

- Background
- Purpose of this Asset Management Study
- Project Scope
- Discussion on Drivers
- Methodology
- Deliverables
- Questions & Discussion

# Background

- Alaska Highway stretches 2,450 kms (1520 mi) through northern BC, the Yukon and the State of Alaska.
  - Built during World War II for the purpose of connecting the contiguous United States to Alaska through Canada.
  - Begins in Dawson Creek, British Columbia, and runs to Delta Junction, Alaska, via Whitehorse, Yukon.
  - Completed in 1942.
- In past there has been an ongoing program by the US, Alaska, Yukon, BC and Canadian governments to improve this original pioneer road to make it safer, handle more traffic, accommodate increasing highway speeds, and permit larger commercial loads.
- Public Works and Government Services Canada (PWGSC) are responsible for the 827 km (514 mi) through British Columbia.
- Sections of the highway have been reconstructed to a higher standard. This standard is known as RAU-100 (rural, arterial, undivided, 100 km/h (62 mph) design speed).
- Within PWGSC's jurisdiction, sections with total length of 221 km (137 mi) have not yet been upgraded. This includes 196 kilometers in a continuous segment between km 554 and 750 that are of a much inferior standard when compared to the rest of the Alaska Highway.

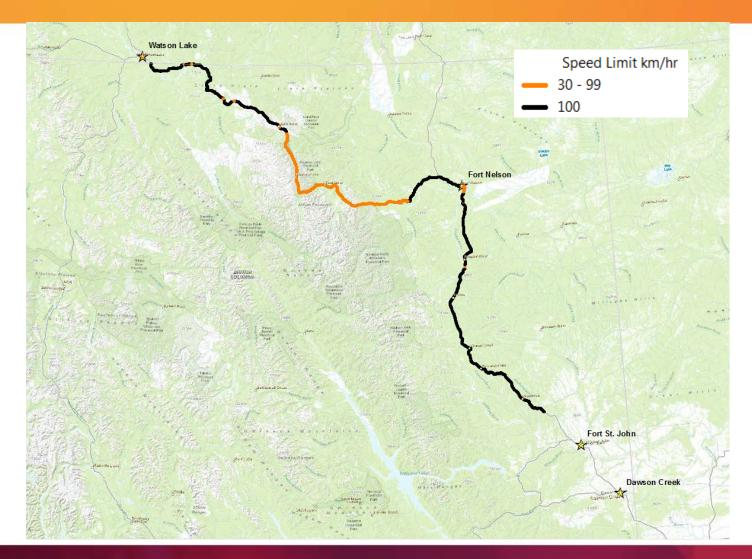
### **Overview**



### Overview



### Overview



# **Project Scope of Services**

- The scope of the project is to develop a strategic asset management plan concentrating on asset preservation and capital improvements of the following components:
  - Pavements Preservation and Potential upgrade of BST to ACP
  - Geometric improvements to reduce accidents and/or mandated upgrades (shoulders, turning lanes, intersections, horizontal and vertical curves, clear zone and side slopes).
  - Bridges Preservation and potential upgrade to current standards
  - Bridge-culverts (i.e. span greater than or equal to 3 m).
  - There are 3 truss bridges that have been flagged for replacement due to functional inadequacies
- The strategic plan is to identify major works for 5, 10, 15, 20, 25, 50, and 75 year periods.

# **Project Challenges**

- This project posed many unique challenges that would require innovative thinking to address, namely:
  - Multiple assets
    - Pavements
    - Bridges/Culverts
  - Competing objectives
    - Even within same asset class
  - Limited resources
    - Budget
  - Pre-existing constraints
    - Existing construction
    - Truss bridges
  - Remote Access

# **Asset Background Info**

- The major assets in this project include:
  - Pavements; and
  - Structures including bridges and bridge culverts.
- The pavements comprised of ACP (Asphalt Cement Pavement) and Bituminous Surface Treatments (BST). There were three types of BST within the project:
  - Class 1: BST applied directly to unimproved subgrade;
  - Class 2: BST applied on top of 75 to 150 mm (3-6") of crushed gravel; and
  - Class 3: Initially full depths of sub-base and base are placed with a BST surface.
- The length and percentage of each pavement type in the network is:
  - ACP, 177.2 km (21.4% of road network) (110.1 mi),
  - BST Class 1, 149.2 km (18.0%) (92.7 mi),
  - BST Class 2, 27.3 km (3.3%) (17 mi), and,
  - BST Class 3, 474 km (57.3%) (294.5 mi)
- Furthermore, there were 25 Bridges and 31 major bridge-culverts (i.e. span greater than or equal to 3 m) on the section of the Alaska Highway that is covered by this project scope. The bridges are divided into 4 types:
  - Concrete
  - Steel Box Girders
  - Steel I-girders
  - Steel Truss

# **Project Drivers**

- Three key drivers as identified by PWGSC are:
  - Critical health and safety
  - Asset preservation
  - Capital improvements driven by health and safety

# **Project Drivers Used by Tt**

- An engineering economics based benefit/cost ratio approach was used to rank preservation and capital improvement projects.
- The engineering economics include as benefits the reduction of:
  - Direct Agency Costs
  - Collision (accidents) costs;
  - User delay costs;
  - User vehicle operating costs;
  - Environmental costs associated with greenhouse gas emissions at current carbon trading rates; and
  - The risk for bridges and bridge-culverts closure.
    - This is defined as the probability of unacceptable performance (i.e. closure) multiplied by the consequences which will be a combination of repair time, detour distance, traffic volume, and the value of users' time.

### **Available Data**

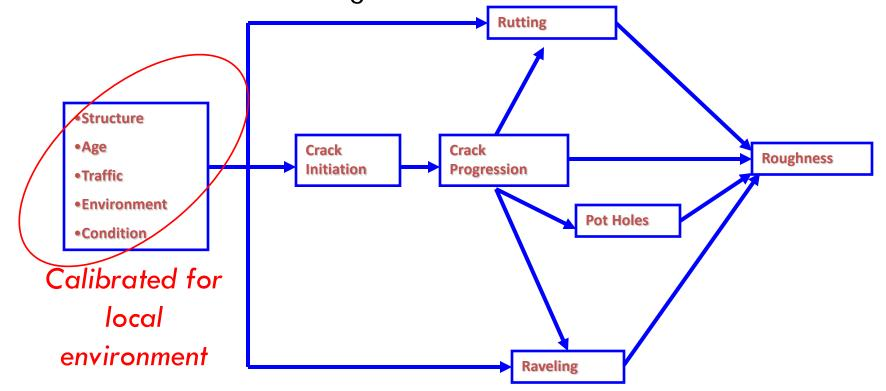
- Basic inventory
- Traffic volume varied from a high of 2200 vehicles per day (vpd) in the south to a low of about 400 vpd at the north end.
- Annual growth rate of 2.4% was provided by PWGSC.
- Construction history including pavement surface age and treatment type,
- Pavement layers thickness and structural capacity data from km 206 to km 553 were also available based on FWD testing and coring data collected by the author's company,
- Posted Speed Analysis,
- Clear Zone Analysis,
- Location of horizontal curves along with curve radius,
- Location of vertical curves along with k factor,
- Lane and shoulder width data,
- Road profile, cross fall, rut and roughness data,
- Digital Photo Inventory,
- Visual distress ratings were used from the 2012 PWGSC ACP and BST surveys reports (includes PCI – Pavement Condition Index, BCI – Bituminous Condition Index, and RCI – Riding Comfort Index),
- All police-reported collisions within the corridor (km 133-km 968) from 2008 to 2012 summarized by fatal, personal injury or property damage only and cause,
- For bridges and culverts, the primary data source was the ongoing inspections of every bridge and bridge culvert (5). During the inspection, the bridge/culvert is rated for structural (SCR) and functional (FCR) condition of bridges and culverts from 1 to 6 (6 perfect, 1 failed) and an assessment of each component of the bridge or culvert assigned a material condition rating (MCR) and a performance condition rating (PCR) from 1 to 6.

# **Analysis Methodology**

- Pavement Deterioration Prediction Models
  - The latest models to predict PCI and BCI based on pavement age were available from BST and Pavement Management System reports.
  - Locally calibrated versions of HDM IV (Highway Development and Management) performance models were also used to predict All Structural Crack Area (ACA) and IRI.
- Bridge Performance Models
  - The bridge performance modelling consists of two types of curves. The first is a condition rating curve against time (Weibull) and the second is a Probability of Unsatisfactory Performance (PUP) against time.
  - A PUP was established by an experienced bridge engineer for each condition rating of each primary structural component of each bridge. Condition ratings of 6 or 5 correspond to essentially zero probability of bridge closure, whereas a condition rating of 1 corresponds to approximately 50% probability of bridge closure in a given year (e.g. critically inadequate).

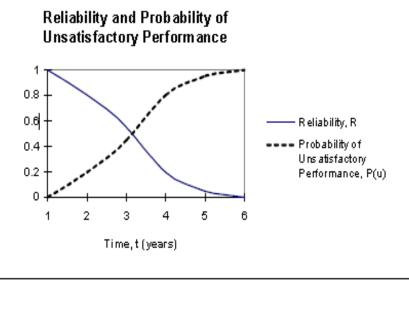
# Pavement Distress Prediction Modeling

# World Bank Pavement Performance - Distress Prediction Modeling



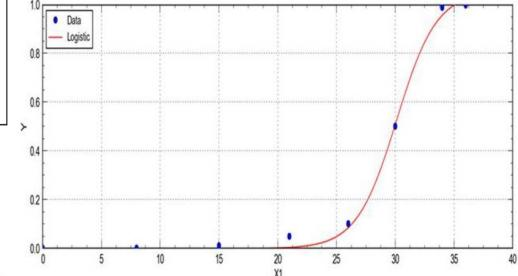
# **Bridge Probability Curves**

 Deterministic curves were used to predict bridge ratings. Probability of Unsatisfactory Performance (PUP) is a function of the ratings.



- US Army Corps of Engineers (USACE EC 1110-2-6062)
- Risk and Reliability Engineering for Major Rehabilitation Studies
  - Example PUP Curve for Deck Component. Bridge Engineer developed PUP curves for each **Primary** component of each bridge/culvert. A primary component was deemed to be one that if it failed would require bridge closure.

Deck



### **Treatments**

- 50 mm (2") overlay of existing ACP
  - Used to correct minor pavement deficiencies (\$30/m<sup>2</sup>) (\$2.80 ft<sup>2</sup>).
- Major Rehabilitation of existing ACP (Reclaim and Overlay)
  - Removal of defective material from the driving lanes and replacement with new ACP (\$50/m<sup>2</sup>) (\$4.60 ft<sup>2</sup>).
- Conversion of BST surface to AC surface
  - This strategy is used for Class 3 BSTs when traffic volumes warrant (\$400,000 /km) (\$650,000 /mi).
- Reconstruction of roadway to Geometric Standard (RAU-100)
  - This strategy is used for sections that are not RAU-100 (Class 1 and Class 2 BSTs).
- Ripup and ReBST of existing BST surface
  - Varied from \$60,000 /km to \$70,000 /km depending on the BST Class) (\$96,000 /mi to \$113,000 /mi
- Maintenance
  - The maintenance treatment is defined for both ACP and BST surface and include annual minor repairs like crack sealing and patching. BST maintenance cost was a function of BCI, however, the ACP maintenance cost was calculated based on cracking area (\$14/m<sup>2</sup>) (\$1.30 /ft<sup>2</sup>).
- Bridge and Culvert Components Rehabilitation
  - Three different levels of rehabilitation (level 1, 2 and 3) were assumed for each component regarding their condition rating (cost of every treatment was estimated by bridge engineer for every component for every bridge)
- Bridge Replacement or New Bridge.

### **Benefits**

- Key is to equate everything to a common denominator. In this project, that was monetary savings. That is:
  - For pavements, Vehicle Operating Cost (VOC)
  - For bridges/culverts, Risk in dollars

### **Pavement Benefits**

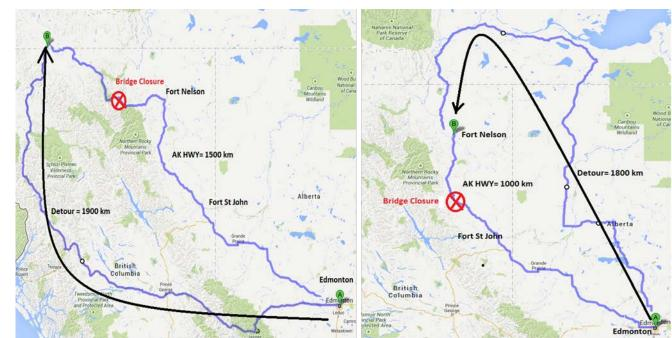
- VOC is comprised of:
  - Collision Cost Based on Number and Severity of collisions which in turn is a function of AADT, Length, Width, Vertical and Horizontal Curvature
  - User Time Cost Function of AADT, type of vehicles, occupancy rate, vehicle speed
  - Vehicle Operation Cost Function of IRI, Fuel Consumption, Tire Wear, Vehicle Maintenance etc.
  - Greenhouse Gas Cost Function of IRI, AADT, Commercial Veh, Fuel, Tire, Vehicle Consumption

# **Bridge Benefits**

- Risk is comprised of:
  - Probability of Unsatisfactory Performance
  - Consequence Cost similar to pavements, is vehicle operating cost
- Since consequence is monetary, therefore, Risk is also monetary
- This is critical to be able to compare pavement strategies to bridge strategies

# **Consequence of Bridge Closure Parameters**

- Detour Closure Time
- Detour Length (see diagrams below)
- AADT
- Speed limit
- Percent commercial vehicles
- Replacement
  Cost of Bridge



# **Consequence of Bridge Closure**

#### • The following equation is used to calculate consequence:

 (AADT\*Detour\_Closure\_Time\*User\_Time\_Cost\*Detour\_Length/Speed\_Limit + AADT\*(1.0-Percent\_Comm/100.0)\*Detour\_Closure\_Time\*VOC\_Non\_Comm\*Detour\_Length + AADT\*Percent\_Comm/100.0\*Detour\_Closure\_Time\*VOC\_Comm\*Detour\_Length) \* (1+Replacement\_Cost/lf("B",TBRC,TCRC))

#### • Where:

- AADT is the average annual daily traffic,
- Detour\_Closure\_Time is length of time detour is in effect (days),
- Detour\_Length is length of the detour (km),
- User\_Time\_Cost is the blended user time cost calculated to be 31.20 (\$/veh/hr),
- Speed\_Limit is posted speed limit (km/h),
- Percent\_Comm is the percent commercial vehicles,
- VOC\_Non\_Comm is the vehicle operating cost for non-commercial vehicles, (assumed 0.5 \$/km/veh)
- VOC\_Comm is the vehicle operating cost for commercial vehicles, (assumed 2.00 \$/km/veh)
- Replacement\_Cost is the cost to replace the bridge or culvert to new
- TBRC, TCRC is the total cost to replace all bridges or culverts respectively

# **Constraints - Budgets**

- Three budgets considered for analysis in a 50 year analysis period:
  - Unlimited for best case scenario
  - Do Nothing base case for comparison
  - \$23M annually, consists of:
    - \$13M Capital funds (roads and bridges)
    - Less \$2M staff cost
    - \$6M ReBST
    - \$2M North section maintenance
    - \$2M South section maintenance

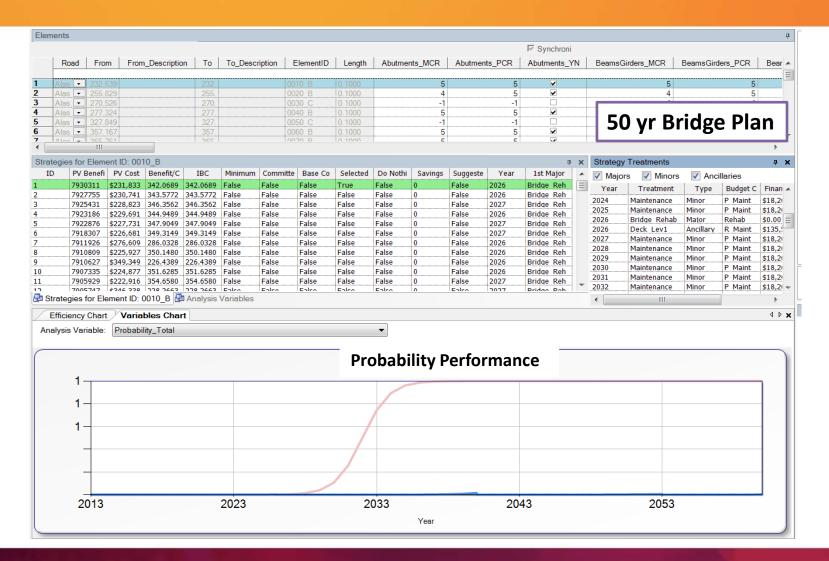
# Sample Reconstruction Road Strategy

|          | oad Fi     | rom                                   | From_De   | scription   | To To_[        | Description | ElementID                | Length   | Model_Ge | ometric 🔻   | Posted_Spec | ed Traf_/ | ADT  | Cond_BCI   | Cond_ACA | Cond_ACL | Cond_ACW | Cond_I |
|----------|------------|---------------------------------------|-----------|-------------|----------------|-------------|--------------------------|----------|----------|-------------|-------------|-----------|------|------------|----------|----------|----------|--------|
| Alas     | s 🔽 62     | 3.912                                 |           |             | 527.4          |             | An 089 New               | 3.579    | 2.09     | ç           |             | 80        | 550  | 65 0       | 0        | 0.0      | 0.0      | 3.3    |
| Alas     |            | 8.474                                 |           |             | 527.4<br>530.7 |             | An_065_New<br>An_091_New | 2.252    | 2.03     |             |             | 80        | 550  | 65 0       |          | 0.0      | 0.0      | 2.7    |
| Alas     |            | 8.474<br>9.549                        |           |             | 530.7<br>552.0 |             | An_091_New<br>An_106_New | 2.252    | 1.81     |             |             | 80        | 575  | 66 0       |          | 0.0      | 0.0      | 2.7    |
|          |            |                                       |           |             |                |             | An 086 New               |          |          |             |             | 80        |      |            |          | 0.0      | 0.0      | 2.5    |
| Alas     |            | 16.83                                 |           |             | 520.6          |             |                          |          | 1.80     |             |             |           | 550  | 68 0       |          |          |          |        |
| Alas     |            | 8.053                                 |           |             | 648.2          |             | An_104_New               | 0.171    | 1.75     |             |             | 80        | 575  | 63 0       |          | 0.0      | 0.0      | 2.7    |
| Alas     | ·····      | 8.613                                 |           |             | 591.5          |             | An_069_New               |          | 1.72     |             |             | 80        | 550  | 61 0       |          |          | 0.0      |        |
| Alas     | s 🖃 57     | 0.858                                 |           |             | 572.5          |             | An_061_New               | 1.662    | 1.69     | <u>i</u>    |             | 80        | 550  | 64 0       | U        | 0.0      | 0.0      | 3.3    |
| enies    | for Elemen | t ID: An                              | _089_New  | 54          |                |             |                          |          |          |             |             |           |      |            |          |          |          |        |
| ID       | PV Ben     |                                       |           | Benefit/Cos | IBC            | Minimum C   | Committed                | Base Com | Selected | Do Nothing  | Savings     | Suggested | Year | 1st Major  |          |          |          |        |
|          | 561195     | 0.9 \$3                               | 3,925,777 | 1.4295132   | 1.4295132      | False       | False                    | False    | True     | False       | 0           | False     | 2013 | Reconstru  |          |          |          |        |
|          | 547173     |                                       | 3,788,150 | 1.4444344   | 1.4444344      | False       | False                    | False    | False    | False       | 0           | False     | 2014 | Reconstrue |          |          |          |        |
|          | 533471     | ·····                                 |           | 1.4588888   | 1.4588888      | False       | False                    | False    | False    | False       | 0           | False     | 2015 | Reconstrue |          |          |          |        |
|          | 529450     | · · · · · · · · · · · · · · · · · · · |           | 1.3861321   | 1.3861321      | False       | False                    | False    | False    | False       | 0           | False     | 2013 | Reconstru  | č        |          |          |        |
|          | 519737     |                                       |           | 1.4719250   | 1.4719250      | False       | False                    | False    | False    | False       | 0           | False     | 2016 | Reconstru  | -        |          |          |        |
|          | 516120     |                                       |           | 1.4016709   | 1.4016709      | False       | False                    | False    | False    | False       | 0           | False     | 2014 | Reconstru  |          | conc     | truct    | inn    |
|          | 504687     |                                       |           | 1.4797004   | 1.4797004      | False       | False                    | False    | False    | False       | 0           | False     | 2017 | Reconstrue |          | CONS     | uuuu     | ΙΟΠ    |
|          | 503090     | · · · · · · · · · · · · · · · · · · · |           | 1.4166412   | 1.4166412      | False       | False                    | False    | False    | False       | 0           | False     | 2015 | Reconstrue |          |          |          |        |
|          | 491781     |                                       | 3,295,619 | 1.4922262   | 1.4922262      | False       | False                    | False    | False    | False       | 0           | False     | 2018 | Reconstrue |          |          |          |        |
|          | 489121     | · · · · · · · · · · · · · · · · · · · |           | 1.4274855   | 1.4274855      | False       | False                    | False    | False    | False       | 0           | False     | 2016 | Reconstrue |          |          |          |        |
|          | 479031     |                                       |           | 1.5038305   | 1.5038305      | False       |                          | False    | False    | False       | 0           | False     | 2019 | Reconstrue |          |          |          |        |
|          | 475846     |                                       |           | 1.4388157   | ÷              | False       |                          | False    | False    | False       | 0           | False     | 2017 | Reconstrue |          |          |          |        |
| ilysis \ | Variable:  | IRI                                   |           |             |                |             | •                        | J        |          | l Perf      |             |           |      |            |          |          |          |        |
|          |            |                                       |           |             |                |             |                          |          | IR       | Performance |             |           |      |            |          |          |          |        |
|          | 5          |                                       |           |             |                |             |                          |          |          |             |             |           |      |            |          |          |          | _      |
|          | <b>~</b>   |                                       |           |             |                |             |                          |          |          |             |             |           |      |            |          |          |          |        |
|          | 4-         |                                       |           |             |                |             |                          |          |          |             |             |           |      |            |          |          |          |        |
|          |            |                                       |           |             |                |             |                          |          |          |             |             |           |      |            |          |          |          |        |
|          | 4-         |                                       |           |             |                |             |                          |          |          |             |             |           |      |            |          |          |          |        |
|          | 4          |                                       |           |             |                |             |                          |          |          |             |             |           |      |            |          |          |          |        |

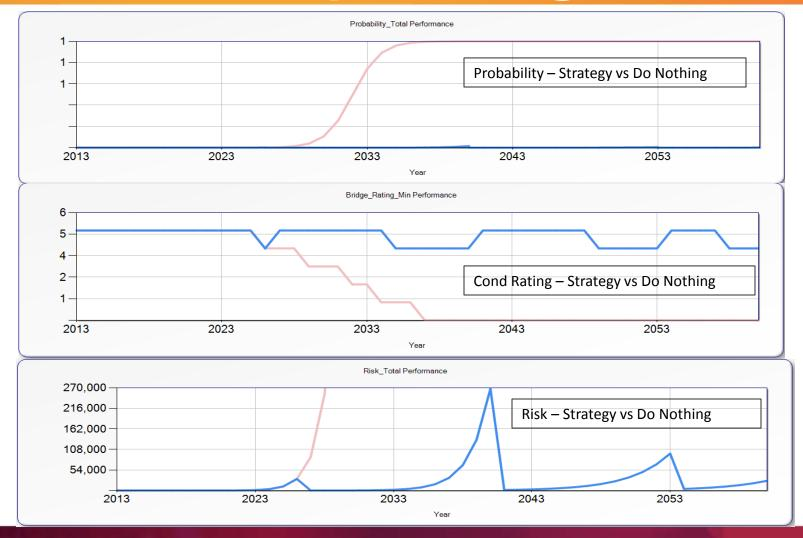
# Sample ReBST Road Strategy

| Roa      | ad From                   | From_De                     | escription         | To To_[         | Description   | ElementID       | Length         | Model_Ge       | ometric 🔻     | Posted_Spec | ed Traf_/                  | AADT | Cond_BCI  | Cond_ACA | Cond_ACL | Cond_ACW | Cond_IRI | Cond_RUT | Cond_PCI | Cond_SNF |
|----------|---------------------------|-----------------------------|--------------------|-----------------|---------------|-----------------|----------------|----------------|---------------|-------------|----------------------------|------|-----------|----------|----------|----------|----------|----------|----------|----------|
| Alas     | • 623.912                 | 2                           | 1                  | 627.4           |               | An_089_New      | 3.579          | 2.09           | c<br>c<br>c   |             | 80                         | 550  | 65 C      | ).0      | 0.0      | 0.0      | 3.3      | 4        | -1       | 1.86     |
| Alas     | ₹ 628.474                 |                             |                    | 630.7           |               | An_091_New      | 2.252          | 2.02           |               |             | 80                         | 550  | 65 C      | .0       | 0.0      | 0.0      | 2.7      | 3        | -1       | 1.86     |
| Alas     | • 649.549                 | 9                           |                    | 652.0           |               | An_106_New      | 2.507          | 1.81           |               |             | 80                         | 575  | 66 C      | .0       | 0.0      | 0.0      | 2.9      | 3        |          |          |
| Alas     | • 616.83                  |                             |                    | 620.6           |               | An_086_New      |                | 1.80           |               |             | 80                         | 550  | 68 C      |          | 0.0      | 0.0      | 2.6      | 4        | -1       |          |
| Alas     | • 648.053                 |                             |                    | 648.2           |               | An_104_New      |                | 1.75           |               |             | 80                         | 575  | 63 C      |          | 0.0      | 0.0      | 2.7      | 4        | -1       |          |
| Alas     | 588.613                   |                             |                    | 591.5           |               | An_069_New      |                | 1.72           |               |             | 80                         | 550  | 61 0      |          | 0.0      | 0.0      | 2.7      | 3        | -1       |          |
| Alas     | • 570.858                 | 3                           |                    | 572.5           |               | An_061_New      | 1.662          | 1.69           |               |             | 80                         | 550  | 64 0      | .0       | 0.0      | 0.0      | 3.3      | 4        | -1       | 1.86     |
|          |                           |                             | III                |                 |               |                 |                |                |               |             |                            |      |           |          |          |          |          |          |          |          |
| -        | or Element ID:            | An_089_New                  | v54                |                 |               |                 |                |                |               |             |                            |      |           |          |          |          |          |          |          |          |
| ID       | PV Benefits               | PV Cost                     | Benefit/Cos        | IBC             | Minimum C     | Committed       | Base Com       | Selected       | Do Nothing    | g Savings   | Suggested                  | Year | 1st Majo  | r        |          |          |          |          |          |          |
|          | 3362469.8                 | \$2,288,324                 | 1.4694024          | 1.4694024       | False         | False           | False          | False          | False         | 0           | False                      | 2028 | Reconstru | c        |          |          |          |          |          |          |
|          | 3232908.2                 | \$2,218,822                 | 1.4570375          | 1.4570375       | False         | False           | False          | False          | False         | 0           | False                      | 2029 | Reconstru | c        |          |          |          | _        |          |          |
|          | 3106582.3                 | \$2,153,002                 |                    | 1.4429067       | False         | False           | False          | False          | False         | 0           | False                      | 2030 | Reconstru | c        |          |          |          |          |          |          |
|          | 2982892.4                 | \$2,090,889                 |                    | 1.4266138       | False         | False           | False          | False          | False         | 0           | False                      | 2031 | Reconstru | c        |          | ReE      | ICT      |          |          |          |
|          | 2858876.2                 | \$2,032,520                 |                    |                 | False         | False           | False          | False          | False         | 0           | False                      | 2032 | Reconstru | c        |          | INCL     | 51       |          |          |          |
|          |                           |                             | 1.1720405          |                 |               | False           | False          | False          | False         | 0           | False                      | 2014 | ReBST     |          |          |          |          |          |          |          |
|          | 732994.23                 | ¢                           | 1.0437342          |                 |               | False           | False          | False          | False         | 0           | False                      | 2014 | ReBST     |          |          |          |          |          |          |          |
|          |                           | <u>.</u>                    | 0.8447655          |                 |               | False           | False          | False          | False         | 0           | False                      | 2014 | ReBST     |          |          |          |          |          |          |          |
|          | 252204.53                 | ¢                           | 0.5162073          | 0.5162073       |               | False           | False          | False          | False         | 0           | False                      | 2014 | ReBST     |          |          |          |          |          |          |          |
|          | 0                         | \$352,897.7<br>\$0.00       | 0                  | 0               | True<br>False | False<br>False  | False<br>False | False<br>False | False<br>True | 0           | False<br>False             |      |           | _        |          |          |          |          |          |          |
|          |                           |                             |                    |                 |               |                 |                |                |               |             |                            |      |           |          |          |          |          |          |          |          |
| Efficier | ncy Chart                 | ID: An_089_1<br>Variables C | New54 🛃 S<br>Chart | itrategy Treatr | ments   🛃 An  | alysis Variable | s<br>          |                |               | IRI D       | orfo                       | rm   | anco      |          |          |          |          |          |          |          |
| Efficier | ncy Chart                 |                             |                    | itrategy Treatr | ments 🔁 An    | alysis Variable | s<br>]         |                |               |             | <b>erfo</b><br>Performance | rma  | ance      |          |          |          |          |          |          |          |
| Efficier | ncy Chart<br>ariable: IRI |                             |                    | itrategy Treatr | nents 🔁 An    | alysis Variable | s              |                |               |             |                            | rma  | ance      |          |          |          |          |          |          |          |
| Efficier | ncy Chart<br>ariable: IRI |                             |                    | Irategy Treat   | ments 😰 Ar    |                 |                |                |               |             |                            | rma  | ance      |          | 1        |          |          |          |          |          |
|          | ncy Chart                 |                             |                    | Irategy Treat   | ments   🔁 An  |                 | s              |                |               |             |                            | rma  | ance      |          |          |          |          |          |          |          |
| Efficier | 5<br>4<br>3               |                             |                    | Irategy Treat   |               |                 | S              |                |               |             |                            | rma  | ance      |          |          |          |          |          |          |          |

# Sample Bridge Strategy



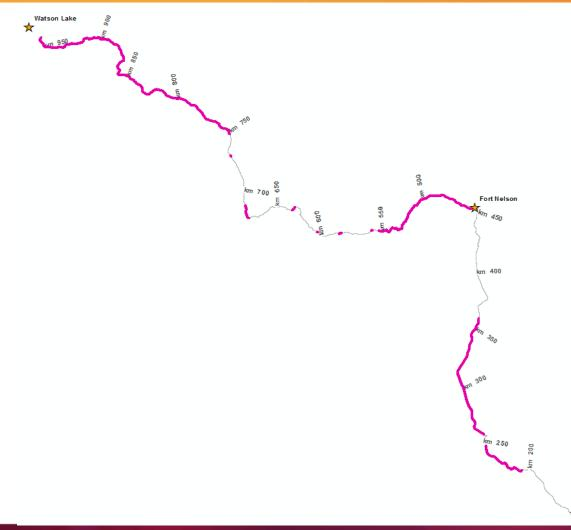
# Condition Plots – Sample Bridge



# Sample Detailed Bridge Results

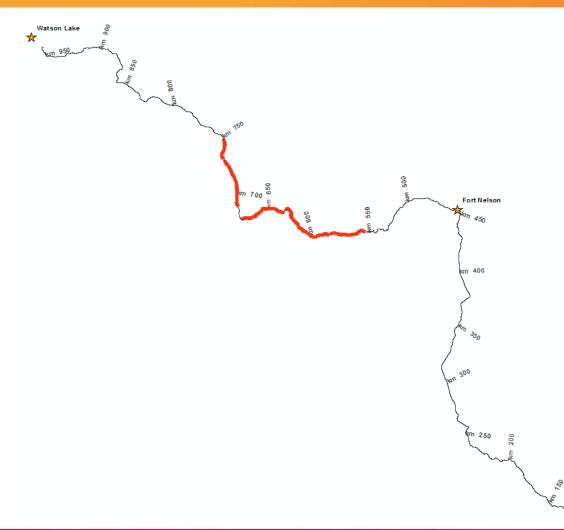
|                               |           |                       | Delcan reco | mmendatio | 1                       | dTIMS Output             | _6000 | k         |
|-------------------------------|-----------|-----------------------|-------------|-----------|-------------------------|--------------------------|-------|-----------|
| Bridge_Name                   | ElementID | Components            | MCR_2011    | PCR_2011  | Recommendation_2011     | Treatment                | Year  | Cost      |
|                               |           | Deck                  | 5           | 5         | Deck-5yr                | Deck_Lev1                | 2026  | \$135,546 |
|                               |           |                       |             |           |                         | BeamsGirders_Lev1        |       | \$39,789  |
| Beatton River Bridge          | 0010_B    |                       |             |           |                         | Deck_Lev1                | 2040  | \$135,546 |
| Beatton River Bridge          | 0010_В    |                       |             |           |                         | Watercourse_Lev2         |       | \$200,000 |
|                               |           |                       |             |           |                         | Connections_Lev1         | 2053  | \$6,224   |
|                               |           |                       |             |           |                         | Deck_Lev1                | 2055  | \$135,546 |
|                               |           | Abutment_1            | 4           | 5         | Abutment-10yr           | Abutment_Lev1            |       | \$9,576   |
|                               |           | Abutment_2            | 4           | 5         | Abutment-10yr           | BeamsGirders_Lev1        |       | \$547,020 |
|                               |           | Deck                  | 4           | 4         | Deck-1yr,5yr            | Connections_Lev1         | 2014  | \$54,702  |
|                               |           | Pier_1                | 5           | 5         | Pier-M                  | Deck_Lev1                | 2014  | \$372,803 |
|                               |           | Pier_2                | 5           | 5         | Pier-5yr,M              | Piers_Lev1               | 1     | \$90,432  |
|                               | 0000 0    | Pier_3                | 5           | 5         | Pier-M                  | Watercourse_Lev2         | 1     | \$200,000 |
| Sikanni Chief River Bridge    | 0020_B    | Pier_4                | 4           | 5         | Pier-5yr,M              | Deak Lav1                | 2027  | \$372,803 |
|                               |           | Watercourse           | 4           | 4         | Watercourse-M,10yr      | Deck_Lev1                | 2041  | \$372,803 |
|                               |           |                       |             |           |                         | Watercourse_Lev2         | 2041  | \$200,000 |
|                               |           |                       |             |           |                         | Connections_Lev1         |       | \$54,702  |
|                               |           |                       |             |           |                         | Deck_Lev1                | 2054  | \$372,803 |
|                               |           |                       |             |           |                         | Foundations_Lev3         | 1     | \$500,000 |
|                               |           | Outlet                | 5           | 5         | Outlet-M                | Inlet_Lev2               | 2019  | \$81,773  |
|                               |           | Soil/Steel Structures | 4           | 4         | Soil/Steel Structures-M | SoilSteelStructures_Lev2 | 2019  | \$54,515  |
| Manage Create Deiden Culturat | 0020 6    |                       |             |           |                         | Outlet_Lev1              | 2041  | \$13,629  |
| Mason Creek Bridge - Culvert  | 0030_C    |                       |             |           |                         | Watercourse_Lev2         | 2041  | \$100,000 |
|                               |           |                       |             |           |                         | Inlet_Lev2               | 2052  | \$81,773  |
|                               |           |                       |             |           |                         | SoilSteelStructures_Lev2 | 2052  | \$54,515  |
|                               |           | Deck                  | 4           | 5         | Deck-5yr                | Deck_Lev1                | 2013  | \$208,800 |
|                               |           | Watercourse           | 4           | 4         | Watercourse-1yr         | Watercourse_Lev2         | 2013  | \$200,000 |
|                               |           |                       |             |           |                         | Dock Lov1                | 2026  | \$208,800 |
|                               |           |                       |             |           |                         | Deck_Lev1                | 2039  | \$208,800 |
| Buckinghorse River Bridge     | 0040_B    |                       |             |           |                         | Watercourse_Lev2         | 2039  | \$200,000 |
|                               |           |                       |             |           |                         | BeamsGirders_Lev2        | 2046  | \$369,600 |
|                               |           |                       |             |           |                         | Foundations_Lev3         | 2046  | \$500,000 |
|                               |           |                       |             |           |                         | Connections_Lev1         | 2052  | \$11,563  |
|                               |           |                       |             |           |                         | Deck_Lev1                | 2052  | \$208,800 |

# Candidate sections for BST Conversion



150

# Candidate sections for Reconstruct



#### Priorities of Conversion to ACP (km 130-km 550) Total Length=229 km Total Cost= \$91,617,200

| Priority<br>Rating | From  | То    | Length<br>(km) | IRI | BCI | RCI | AADT            | Conversion<br>Cost_2014 | PVCost_50Yr  | PVBen_50Yr   | Benefit/Cost |
|--------------------|-------|-------|----------------|-----|-----|-----|-----------------|-------------------------|--------------|--------------|--------------|
| 1                  | 208   | 215   | 7.0            | 3.0 | 59  | 4.8 | 1200            | \$2,799,600             | \$4,181,309  | \$5,566,872  | 1.33         |
| 2                  | 206   | 208   | 2.0            | 2.9 | 60  | 5.0 | 1200            | \$801,600               | \$1,191,542  | \$1,516,785  | 1.27         |
| 3                  | 215   | 226   | 11.0           | 2.4 | 65  | 5.5 | 1200            | \$4,400,400             | \$6,603,145  | \$8,026,564  | 1.22         |
| 4                  | 468   | 484.3 | 16.3           | 2.7 | 57  | 4.8 | 901 (65% Comm)  | \$6,526,000             | \$9,664,250  | \$11,276,748 | 1.17         |
| 5                  | 458   | 468   | 10.0           | 2.0 | 63  | 5.5 | 901(65% Comm)   | \$4,003,600             | \$5,908,178  | \$6,380,264  | 1.08         |
| 6                  | 226   | 232   | 6.0            | 2.6 | 63  | 5.3 | 1000 (40% Comm) | \$2,402,400             | \$3,586,770  | \$3,769,969  | 1.05         |
| 7                  | 232   | 246   | 14.0           | 2.7 | 66  | 5.6 | 930             | \$5,598,000             | \$8,339,828  | \$8,434,589  | 1.01         |
| 8                  | 258   | 278   | 20.0           | 2.3 | 66  | 5.3 | 930             | \$7,998,000             | \$11,940,970 | \$11,567,619 | 0.97         |
| 9                  | 300   | 313   | 13.0           | 2.3 | 69  | 5.7 | 846             | \$5,202,400             | \$6,834,415  | \$6,517,629  | 0.95         |
| 10                 | 313   | 319   | 6.0            | 2.2 | 71  | 5.8 | 846             | \$2,401,200             | \$3,145,334  | \$2,982,135  | 0.95         |
| 11                 | 328   | 351   | 23.0           | 2.8 | 62  | 5.0 | 846             | \$9,202,800             | \$13,105,455 | \$12,396,777 | 0.95         |
| 12                 | 351   | 359   | 8.0            | 3.0 | 59  | 4.9 | 846             | \$3,203,200             | \$4,706,843  | \$4,227,012  | 0.90         |
| 13                 | 278   | 287   | 9.0            | 2.3 | 66  | 5.5 | 846             | \$3,600,000             | \$5,309,693  | \$4,753,471  | 0.90         |
| 14                 | 319   | 328   | 9.0            | 2.2 | 73  | 5.8 | 846             | \$3,602,800             | \$5,214,737  | \$4,477,936  | 0.86         |
| 15                 | 287   | 300   | 13.0           | 2.3 | 67  | 5.4 | 846             | \$5,203,600             | \$7,631,436  | \$6,250,025  | 0.82         |
| 16                 | 509   | 520   | 11.0           | 2.6 | 81  | 7.0 | 600             | \$4,398,400             | \$5,867,100  | \$3,807,391  | 0.65         |
| 17                 | 540   | 546.2 | 6.2            | 2.9 | 56  | 5.0 | 600             | \$2,459,600             | \$3,607,391  | \$2,339,118  | 0.65         |
| 18                 | 528   | 530   | 2.0            | 3.3 | 82  | 6.5 | 600             | \$786,400               | \$1,164,376  | \$754,976    | 0.65         |
| 19                 | 520   | 528   | 8.0            | 3.3 | 82  | 6.7 | 600             | \$3,181,200             | \$4,736,712  | \$3,031,134  | 0.64         |
| 20                 | 484.3 | 496   | 11.7           | 3.1 | 60  | 5.2 | 600             | \$4,684,000             | \$6,901,163  | \$4,321,619  | 0.63         |
| 21                 | 535   | 540   | 5.0            | 2.9 | 59  | 5.0 | 600             | \$1,980,400             | \$2,904,569  | \$1,795,976  | 0.62         |
| 22                 | 530   | 535   | 5.0            | 2.8 | 63  | 5.3 | 600             | \$1,974,400             | \$2,973,169  | \$1,800,462  | 0.61         |
| 23                 | 501   | 509   | 8.0            | 2.0 | 67  | 5.5 | 600             | \$3,206,000             | \$4,229,918  | \$2,452,135  | 0.58         |
| 24                 | 496   | 501   | 5.0            | 2.9 | 57  | 4.8 | 600             | \$2,001,200             | \$2,951,889  | \$1,666,770  | 0.56         |

# Chosen Conversion to ACP (Constrained Budget)

| Priority Rating | From  | То    | Length (km) | Benefit/Cost _2014 | Constrain Budget | Scenario |
|-----------------|-------|-------|-------------|--------------------|------------------|----------|
|                 |       |       | 8(,         |                    | Treatment        | Year     |
| 1               | 208   | 215   | 7.0         | 1.33               | Conversion       | 2014     |
| 2               | 206   | 208   | 2.0         | 1.27               | Conversion       | 2016     |
| 3               | 215   | 226   | 11.0        | 1.22               | Conversion       | 2016     |
| 4               | 468   | 484.3 | 16.3        | 1.17               | Conversion       | 2014     |
| 5               | 458   | 468   | 10.0        | 1.08               | Conversion       | 2014     |
| 6               | 226   | 232   | 6.0         | 1.05               | Conversion       | 2016     |
| 7               | 232   | 246   | 14.0        | 1.01               | Conversion       | 2020     |
| 8               | 258   | 278   | 20.0        | 0.97               | Conversion       | 2018     |
| 9               | 300   | 313   | 13.0        | 0.95               | Conversion       | 2024     |
| 10              | 313   | 319   | 6.0         | 0.95               | Conversion       | 2024     |
| 11              | 328   | 351   | 23.0        | 0.95               | Conversion       | 2022     |
| 12              | 351   | 359   | 8.0         | 0.90               | Conversion       | 2016     |
| 13              | 278   | 287   | 9.0         | 0.90               | Conversion       | 2022     |
| 14              | 319   | 328   | 9.0         | 0.86               | Conversion       | 2024     |
| 15              | 287   | 300   | 13.0        | 0.82               | Conversion       | 2026     |
| 16              | 509   | 520   | 11.0        | 0.65               | ReBST            |          |
| 17              | 540   | 546.2 | 6.2         | 0.65               | Conversion       | 2028     |
| 18              | 528   | 530   | 2.0         | 0.65               | ReBST            |          |
| 19              | 520   | 528   | 8.0         | 0.64               | ReBST            |          |
| 20              | 484.3 | 496   | 11.7        | 0.63               | ReBST            |          |
| 21              | 535   | 540   | 5.0         | 0.62               | Conversion       | 2030     |
| 22              | 530   | 535   | 5.0         | 0.61               | Conversion       | 2030     |
| 23              | 501   | 509   | 8.0         | 0.58               | ReBST            |          |
| 24              | 496   | 501   | 5.0         | 0.56               | ReBST            |          |

### **Priorities of Reconstruction**

#### (96 small sections)

Total Length=**177 km** Total Cost= **\$207,552,871** 

| Priority<br>Rating | From    | То      | Length<br>(km) | Posted_Speed | IRI | Reconstruction<br>Cost_2014 | PVCost_50Yr | PVBen_50Yr  | Benefit/Cost |
|--------------------|---------|---------|----------------|--------------|-----|-----------------------------|-------------|-------------|--------------|
| 1                  | 647.514 | 648.26  | 0.745          | 50           | 2.5 | \$782,250                   | \$887,409   | \$1,707,530 | 1.92         |
| 2                  | 691.831 | 695.445 | 3.617          | 80           | 2.7 | \$2,785,090                 | \$3,380,169 | \$6,199,467 | 1.83         |
| 3                  | 618.039 | 619.176 | 1.136          | 80           | 3.2 | \$795,200                   | \$970,843   | \$1,762,881 | 1.82         |
| 4                  | 636.784 | 637.296 | 0.512          | 80           | 3.0 | \$322,560                   | \$403,101   | \$716,093   | 1.78         |
| 5                  | 555.447 | 560.847 | 2.592          | 80           | 3.4 | \$1,995,840                 | \$2,389,624 | \$4,202,407 | 1.76         |
| 6                  | 627.441 | 631.017 | 3.579          | 80           | 3.3 | \$4,509,540                 | \$4,985,821 | \$7,641,891 | 1.53         |
| 7                  | 651.583 | 651.755 | 0.171          | 80           | 2.7 | \$179,550                   | \$203,687   | \$304,606   | 1.50         |
| 8                  | 616.862 | 617.385 | 0.522          | 80           | 2.4 | \$365,400                   | \$446,109   | \$665,576   | 1.49         |
| 9                  | 631.999 | 634.25  | 2.252          | 80           | 2.7 | \$2,837,520                 | \$3,137,209 | \$4,580,527 | 1.46         |
| 10                 | 716.664 | 720     | 3.338          | 80           | 2.9 | \$2,102,940                 | \$2,628,032 | \$3,750,683 | 1.43         |
| 11                 | 611.744 | 613.246 | 1.505          | 80           | 3.2 | \$1,053,500                 | \$1,286,196 | \$1,831,465 | 1.42         |
| 12                 | 713.36  | 713.772 | 0.412          | 80           | 3.1 | \$259,560                   | \$324,371   | \$454,782   | 1.40         |
| 13                 | 714.335 | 715.036 | 0.701          | 80           | 2.8 | \$441,630                   | \$551,902   | \$751,621   | 1.36         |
| 14                 | 710.057 | 712.224 | 2.166          | 80           | 2.7 | \$2,046,870                 | \$2,361,356 | \$3,212,980 | 1.36         |
| 15                 | 665.737 | 669.553 | 3.816          | 80           | 2.7 | \$4,140,360                 | \$4,673,865 | \$5,946,531 | 1.27         |
| 16                 | 720     | 723.219 | 3.222          | 80           | 2.7 | \$2,480,940                 | \$2,970,435 | \$3,757,378 | 1.26         |
| 17                 | 653.08  | 655.587 | 2.507          | 80           | 2.9 | \$3,509,800                 | \$3,829,924 | \$4,662,455 | 1.22         |
| 18                 | 715.036 | 716.664 | 1.629          | 80           | 2.8 | \$1,026,270                 | \$1,282,524 | \$1,547,710 | 1.21         |
| 19                 | 712.224 | 713.36  | 1.135          | 80           | 2.7 | \$715,050                   | \$893,594   | \$1,075,234 | 1.20         |
| 20                 | 713.772 | 714.335 | 0.563          | 80           | 2.7 | \$354,690                   | \$443,254   | \$532,444   | 1.20         |
| 21                 | 635.722 | 636.784 | 1.059          | 80           | 3.0 | \$667,170                   | \$833,759   | \$990,673   | 1.19         |
| 22                 | 574.359 | 576.021 | 1.662          | 80           | 3.3 | \$2,094,120                 | \$2,315,293 | \$2,727,590 | 1.18         |
| 23                 | 645.039 | 647.514 | 2.477          | 80           | 2.5 | \$2,600,850                 | \$2,950,487 | \$3,437,146 | 1.16         |
| 24                 | 640.521 | 644.452 | 3.933          | 80           | 3.5 | \$4,129,650                 | \$4,684,807 | \$5,355,489 | 1.14         |
| 25                 | 673.084 | 674.006 | 0.921          | 80           | 3.7 | \$1,095,990                 | \$1,221,033 | \$1,382,209 | 1.13         |

# **Priorities of Overlay**

#### (14 sections)

Total Cost= **\$58,017,394** 

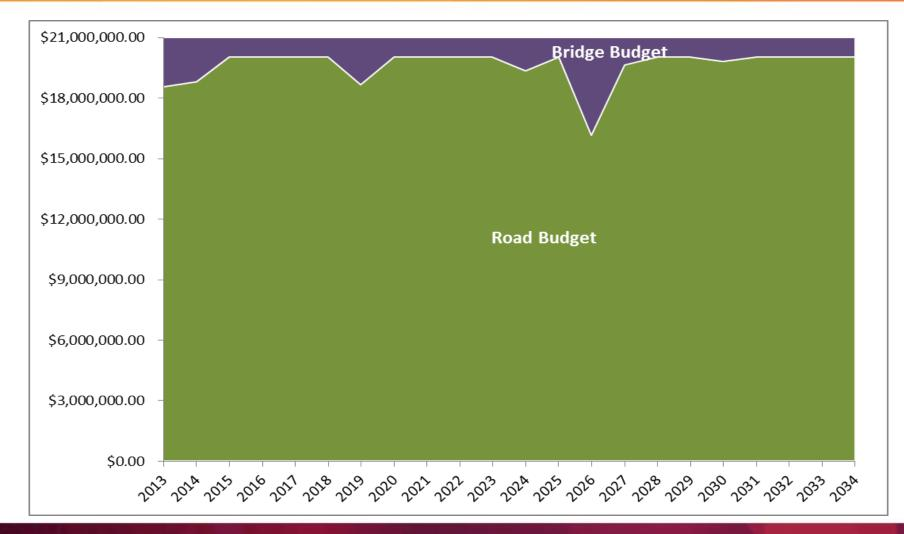
| From  | То    | Length<br>(km) | IRI | PCI | AADT | Overlay Year | Overlay<br>Cost | PVCost_50Yr | PVBen_50Yr   | Benefit/Cost |
|-------|-------|----------------|-----|-----|------|--------------|-----------------|-------------|--------------|--------------|
| 133   | 145   | 12             | 1.2 | 67  | 2162 | 2020         | \$3,116,360     | \$4,185,132 | \$6,915,780  | 1.65         |
| 145   | 165   | 20             | 1.1 | 68  | 2162 | 2019         | \$5,198,180     | \$7,282,272 | \$11,865,708 | 1.63         |
| 165   | 193   | 28             | 0.9 | 71  | 1650 | 2020         | \$7,279,220     | \$9,745,104 | \$11,807,021 | 1.21         |
| 193   | 200   | 7              | 1.1 | 70  | 1650 | 2020         | \$1,818,700     | \$2,435,993 | \$3,058,930  | 1.26         |
| 200   | 202   | 2              | 1.8 | 79  | 1650 | 2026         | \$620,930       | \$556,996   | \$739,788    | 1.33         |
| 202   | 204   | 2              | 2.3 | 67  | 1450 | 2014         | \$1,041,560     | \$1,345,458 | \$1,027,305  | 0.76         |
| 204   | 206   | 2              | 3.1 | 44  | 1450 | 2014         | \$1,142,280     | \$1,478,230 | \$1,684,042  | 1.14         |
| 246   | 258   | 12             | 2.5 | 81  | 930  | 2027         | \$3,418,290     | \$2,948,388 | \$3,838,321  | 1.30         |
| 359   | 388   | 29             | 1.2 | 76  | 846  | 2021         | \$7,825,410     | \$9,967,479 | \$5,867,449  | 0.59         |
| 388   | 396   | 8              | 1.3 | 70  | 846  | 2019         | \$2,159,730     | \$3,078,333 | \$1,697,592  | 0.55         |
| 396   | 424.5 | 28.5           | 0.9 | 72  | 846  | 2021         | \$7,694,190     | \$9,767,203 | \$5,790,355  | 0.59         |
| 424.5 | 435.5 | 11             | 1.1 | 74  | 831  | 2021         | \$2,968,110     | \$3,767,795 | \$1,717,901  | 0.46         |
| 435.5 | 443.3 | 7.8            | 1.2 | 77  | 900  | 2027         | \$2,104,650     | \$1,815,330 | \$1,242,138  | 0.68         |
| 443.3 | 451.2 | 7.9            | 1.5 | 82  | 1000 | 2028         | \$2,132,730     | \$1,768,798 | \$1,378,943  | 0.78         |

9th International Conference on Managing

# **Recommended Program**

- Optimization routine used to select recommended option. Multi-steps:
  - Determination made for budget required to maintain level of service on bridges
  - Capital budget reduced by bridge amount and then overlay, conversion to BST, ReBST or reconstruction options chosen by B/C
  - Practical considerations applied for final program.

# Combined Draft Construction Plan



9th International Conference on Managing Pavement Assets | May 18-21, 2015

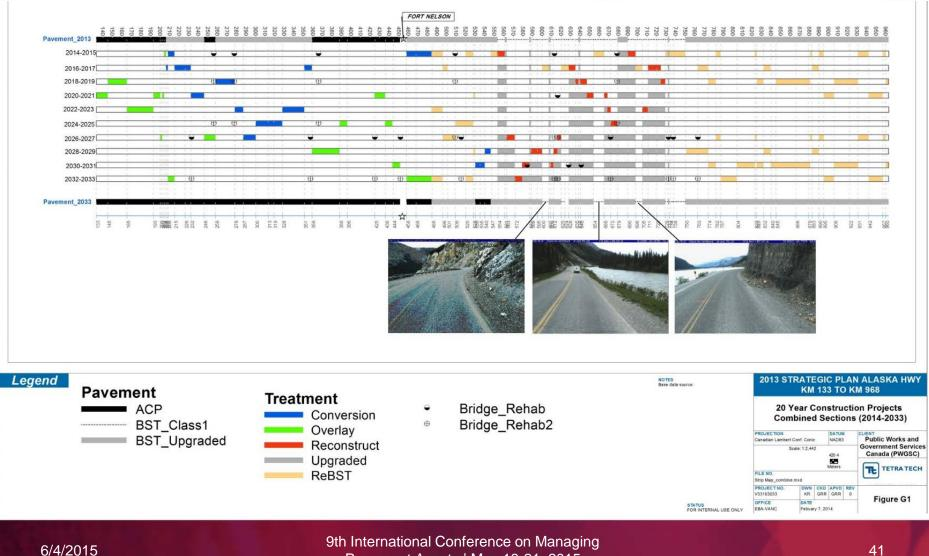
# **Road Draft Construction Plan**

|      |             | BS        | T_Total        |               |                | Capital    |                |                        |
|------|-------------|-----------|----------------|---------------|----------------|------------|----------------|------------------------|
|      |             |           |                | Conversion to | Reconstruct to |            |                |                        |
| Year | Maintenance | ReBST     | MajorRehab_BST | ACP           | RAU100         | Overlay    | MajorRehab_ACP | Rehab2                 |
| 2013 | 3,311,005   | 5,288,500 | 0              | 370,700       | 8,369,480      | 0          | 1,142,280      | 0                      |
| 2014 | 3,722,959   | 2,689,140 | 0              | 103,400       | 12,268,340     | 0          | 0              | 0                      |
| 2015 | 3,784,187   | 1,720,885 | 1,951,349      | 265,650       | 12,156,970     | 0          | 0              | 0                      |
| 2016 | 3,517,122   | 5,761,640 | 0              | 4,153,050     | 6,497,820      | 0          | 0              | 0                      |
| 2017 | 3,817,441   | 3,653,720 | 0              | 0             | 12,436,060     | 0          | 0              | 0                      |
| 2018 | 4,156,140   | 837,270   | 0              | 1,307,900     | 8,473,150      | 5,198,180  | 0              | 0                      |
| 2019 | 3,995,520   | 739,835   | 373,692        | 374,000       | 422,730        | 12,735,060 | 0              | 0                      |
| 2020 | 3,687,846   | 1,646,230 | 7,295,880      | 489,500       | 6,840,750      | 0          | 0              | 0                      |
| 2021 | 3,799,907   | 0         | 11,207,078     | 0             | 4,797,800      | 0          | 0              | 0                      |
| 2022 | 3,513,028   | 4,036,610 | 7,883,533      | 0             | 4,162,620      | 0          | 0              | 0                      |
| 2023 | 3,748,323   | 1,365,285 | 3,862,069      | 6,050,550     | 4,598,160      | 0          | 0              | 0                      |
| 2024 | 3,702,628   | 1,094,330 | 999,666        | 5,504,950     | 5,822,250      | 2,159,730  | 0              | 0                      |
| 2025 | 3,593,158   | 2,948,960 | 1,827,420      | 502,150       | 3,430,350      | 7,694,190  | 0              | 0                      |
| 2026 | 3,682,746   | 2,326,260 | 0              | 615,450       | 8,878,905      | 620,930    | 0              | 0                      |
| 2027 | 3,609,078   | 2,394,005 | 0              | 647,900       | 1,391,250      | 11,243,700 | 0              | 0                      |
| 2028 | 3,288,466   | 5,346,890 | 0              | 0             | 10,848,600     | 0          | 0              | 0                      |
| 2029 | 3,179,307   | 6,121,150 | 0              | 0             | 10,690,120     | 0          | 0              | 0                      |
| 2030 | 3,278,129   | 4,065,040 | 0              | 0             | 10,351,460     | 2,104,650  | 0              | 0                      |
| 2031 | 3,016,578   | 6,789,585 | 0              | 0             | 7,342,720      | 2,132,730  | 0              | 196,015                |
| 2032 | 3,064,978   | 4,249,600 | 5,216,594      | 0             | 7,396,060      | 0          | 0              | 53,580                 |
| 2033 | 3,247,698   | 1,179,780 | 0              | 0             | 14,631,680     | 0          | 0              | 708,795                |
| 2034 | 3,287,408   | 1,747,680 | 0              | 0             | 6,604,080      | 0          | 5,936,220      | <mark>2,130,415</mark> |

### Combined Draft Construction Plan

| Year    | Maintenance_Total | BST_Total  | CAP_Road   | CAP_Bridge |
|---------|-------------------|------------|------------|------------|
| 2013    | 3,311,005         | 5,288,500  | 9,882,460  | 2,458,156  |
| 2014    | 3,722,959         | 2,689,140  | 12,371,740 | 2,207,876  |
| 2015    | 3,784,187         | 3,672,234  | 12,422,620 | 983,403    |
| 2016    | 3,517,122         | 5,761,640  | 10,650,870 | 983,403    |
| 2017    | 3,817,441         | 3,653,720  | 12,436,060 | 983,403    |
| 2018    | 4,156,140         | 837,270    | 14,979,230 | 983,403    |
| 2019    | 3,995,520         | 1,113,527  | 13,531,790 | 2,333,999  |
| 2020    | 3,687,846         | 8,942,110  | 7,330,250  | 983,403    |
| 2021    | 3,799,907         | 11,207,078 | 4,797,800  | 983,403    |
| 2022    | 3,513,028         | 11,920,143 | 4,162,620  | 983,403    |
| 2023    | 3,748,323         | 5,227,354  | 10,648,710 | 983,403    |
| 2024    | 3,702,628         | 2,093,996  | 13,486,930 | 1,651,034  |
| 2025    | 3,593,158         | 4,776,380  | 11,626,690 | 983,403    |
| 2026    | 3,682,746         | 2,326,260  | 10,115,285 | 4,842,004  |
| 2027    | 3,609,078         | 2,394,005  | 13,282,850 | 1,351,035  |
| 2028    | 3,288,466         | 5,346,890  | 10,848,600 | 983,403    |
| 2029    | 3,179,307         | 6,121,150  | 10,690,120 | 983,403    |
| 2030    | 3,278,129         | 4,065,040  | 12,456,110 | 1,200,314  |
| 2031    | 3,016,578         | 6,789,585  | 9,671,465  | 983,403    |
| 2032    | 3,064,978         | 9,466,194  | 7,449,640  | 983,403    |
| 2033    | 3,247,698         | 1,179,780  | 15,340,475 | 983,403    |
| 2034    | 3,287,408         | 1,747,680  | 14,670,715 | 983,403    |
| Average | 3,545,621         | 4,846,349  | 11,038,774 | 1,399,794  |

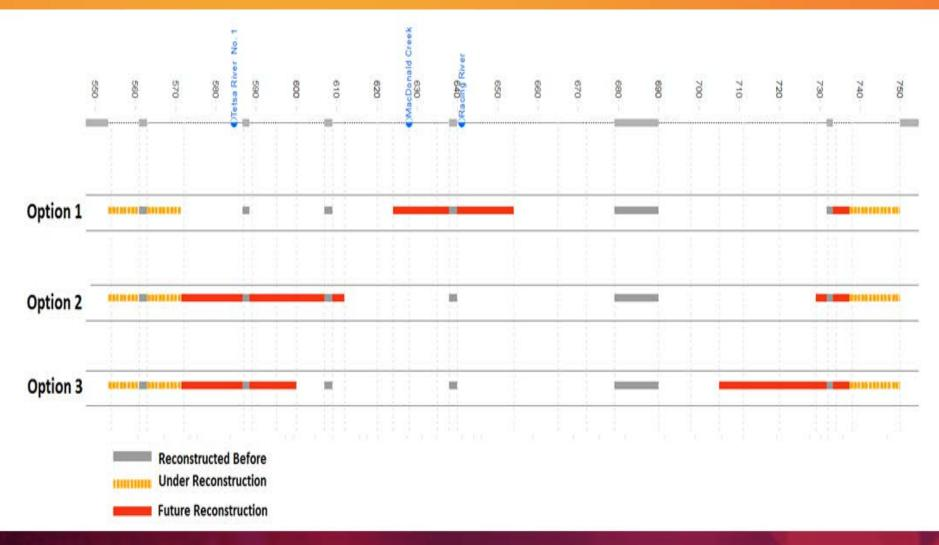
### **Overall** Plan



- The main competing forces were:
  - Conversion BST to ACP
  - Pavement Overlay on Existing ACP
  - Reconstruction (Geometric improvements)
  - Bridge Rehabilitation/Replacement

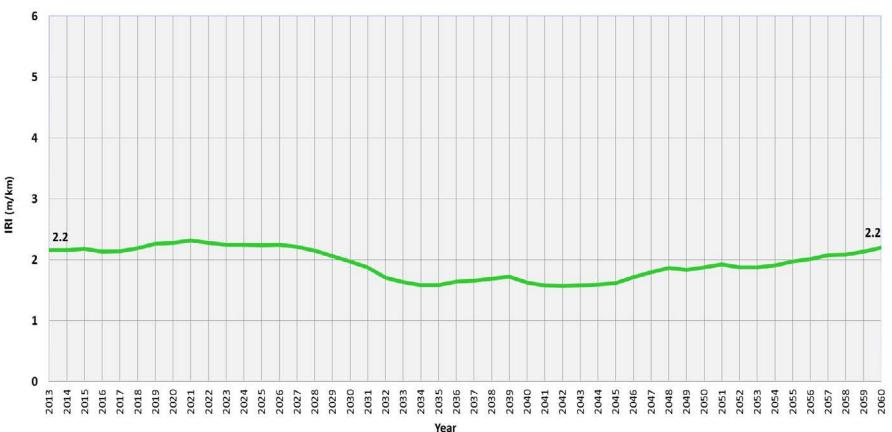
- Economic Considerations:
  - Annual capital budget of about \$11 million was assumed in this plan (\$220 million over next 20 years).
  - Required funding to convert all BST sections in the south end of the Highway (km 484) and complete all overlay projects on the existing pavements over 20 years is \$67 Million and \$48 Million respectively.
  - \$90 Million over 20 years for the remaining reconstruction after some other PWGSC commitments are addressed.

- Operational Considerations:
  - Take into account both the practicality of actually performing the work by a contractor and the concerns of the travelling public.
  - The user benefit of reconstruction is based on time savings in increasing the speed limit from 80 km/h to 100 km/h.
  - Only long stretches in the order of 20 or 30 kilometres (12-18 mi) should be considered for RAU-100.
  - To reconstruct some isolated sections in different years is not realistic and the practical plan needs to consider a more continuous upgrade to RAU-100.
  - Reconstruction from both ends of the corridor and moving inwards and extending already reconstructed sections is more practical than isolated sections of reconstruction. This was a key consideration and ultimately decided the final option.
  - Plan should try for a minimum length of about 10 km (6 mi) paving work to make economical tender packages for the contactor.
  - Other consideration There are three truss bridges that have been flagged for replacement due to functional inadequacies.



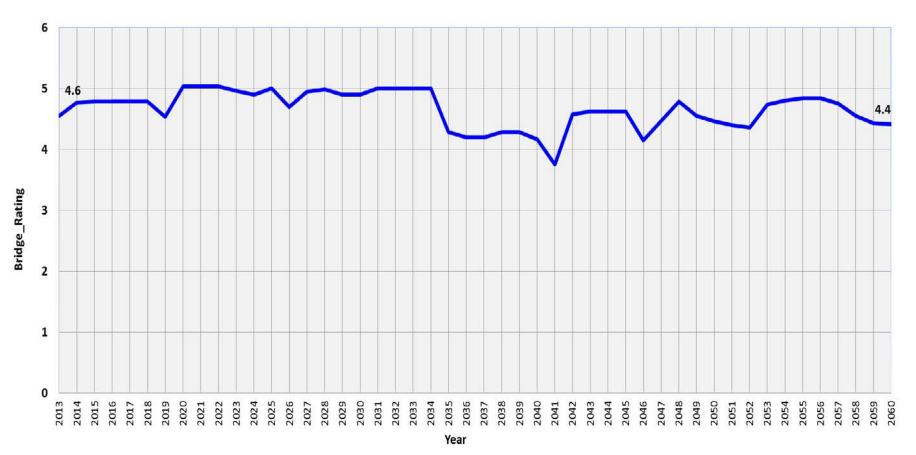
# Average Condition Rating -Road

#### **IRI Prediction based on the construction Plan**



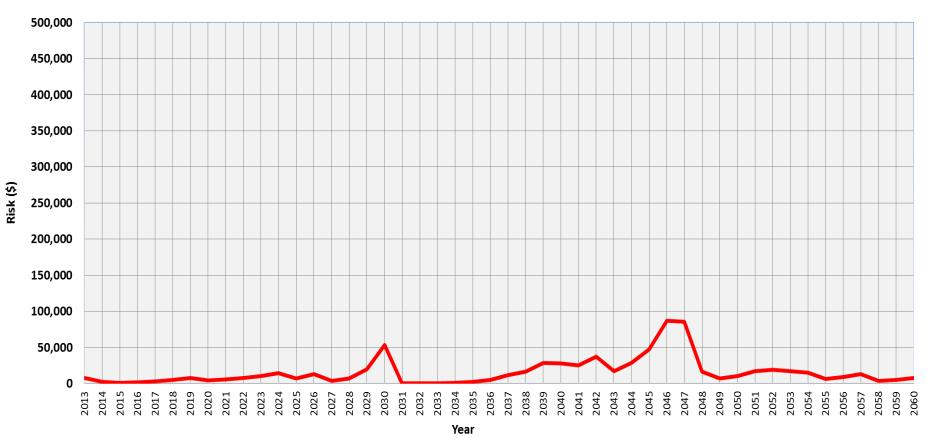
# Average Condition Rating -Bridge

#### Bridge Rating based on the construction Plan



### **Risk-Bridge**

#### **Risk based on the construction Plan**



# **Key Deliverables**

- The development of a GIS for the Alaska Highway;
- Development of a strategic AMP concentrating on improving safety, preserving existing assets, upgrading the highway and bridges/culverts where necessary;
- Identification of major asset works for 50 years using life cycle cost analysis;
- Development of engineering economics to include as benefits the reduction of: accident costs, user delay costs, user detour costs, user vehicle operating costs, environmental costs associated with greenhouse gas emissions at current carbon trading rates and cost of risk for bridges/culverts;
- Development of risk assessment and mitigation measures;
- Perform life-cycle cost analysis comparing multiple pavement preservation, geometric upgrades and bridge/culvert works, and;
- Development of a risk based Bridge Management System.



- Competing objectives can be evaluated with common benefits.
- Risk can be used in bridge management and asset management in general.
- Economic considerations are imperative but cannot trump practical considerations.

# Questions & Discussion



complex world

Gary Ruck, P. Eng. | gary.ruck@tetratech.com



9th International Conference on Managing Pavement Assets | May 18-21, 2015