

QUALITY MANAGEMENT FOR PAVEMENT CONDITION DATA COLLECTION

Linda Pierce, PhD, PE Katie Zimmerman, PE















Presentation Topics

- Purpose and motivation
- Quality management guide
- Quality management workshops

PURPOSE

Pavement Condition Data

Pavement Management

- Condition assessment
- Performance prediction
- Treatment timing and selection
- Allocating resources

Other Applications

- Asset management
- HPMS
- MAP-21
- Calibration of MEPDG

Benefits of Quality Data

- Enhance data use and effectiveness
- Improve accuracy of condition assessment
- Improve performance prediction
- Improve timing & treatment recommendations
- Improve credibility

Motivation

Quality data is essential


Very few agencies have a documented quality management plan

Guide document would be helpful

QUALITY MANAGEMENT GUIDE

QM Practical Guide

Aid highway agencies in developing and implementing a quality management plan



Key Components

Collection Protocols

- Types of distress
- How distress is quantified
- Distress computation
- Reporting interval

Training

- Equipment operation
- Automated systems
- Data collection
- Data compilation
- Error check

Equipment & Method

- Equipment calibration
- Method acceptance
- Rater repeatability& reproduce-ibility

Standards

- Ground truth testing
- Control, verification & blind site testing
- Accuracy & precision
- Evaluation process

Key Components (continued)

Roles & Responsibilities

- Who will:
 - Schedule
 - Quality control
 - Acceptance
 - Data checks
 - Problem reporting
 - Tracking progress

Checks

- Distress rating
- Database
- Video
- Independent assurance

Corrective Action


- Retrain
- Rerate
- Recalibrate
- Replace defective equipment
- Re-collect

Reporting

- Calibration results
- System check results
- Control, verification,
 blind site testing results

Agency Procedures

- British Columbia MOTI
- Louisiana DOTD
- Oklahoma DOT
- Pennsylvania DOT



Additional Contents

- Agency criteria
 - Quality control
 - Acceptance
- Quality management plan template

Getting a Copy

www.fhwa.dot.gov/pavement/management/ qm/data_qm_guide.pdf

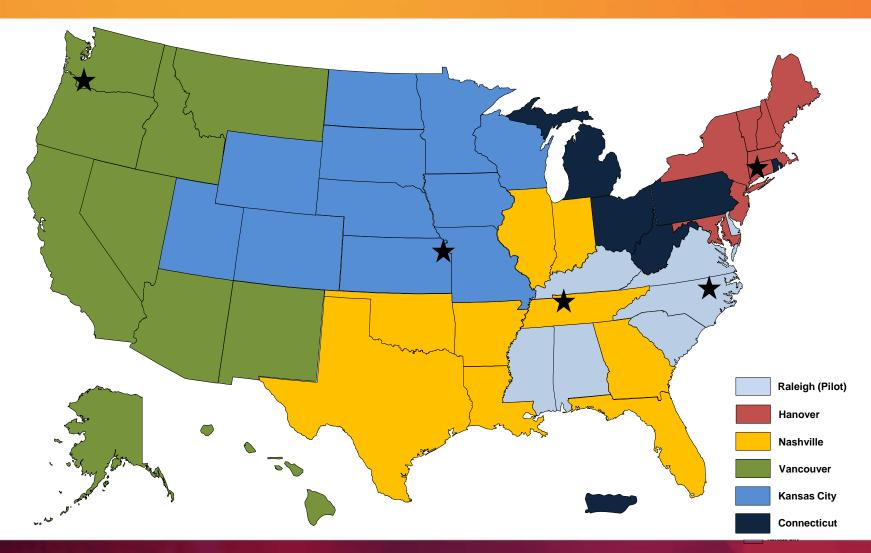
> or search for "pavement QM guide"

QUALITY MANAGEMENT WORKSHOPS

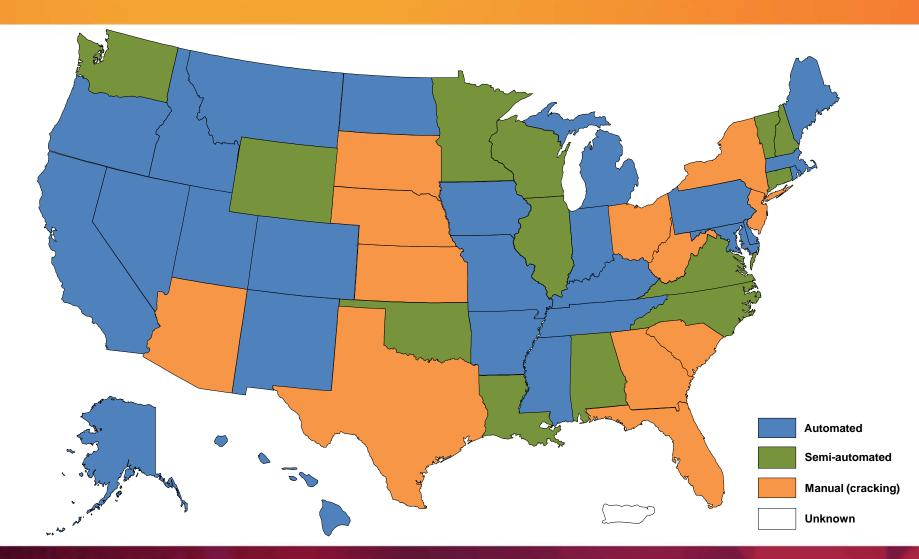
Objective

- Opportunity for agencies to learn about the QM Practical Guide
- Focus on practical application
 - Participant interaction
 - Activities

Agency Workshops



Cracking Data Collection

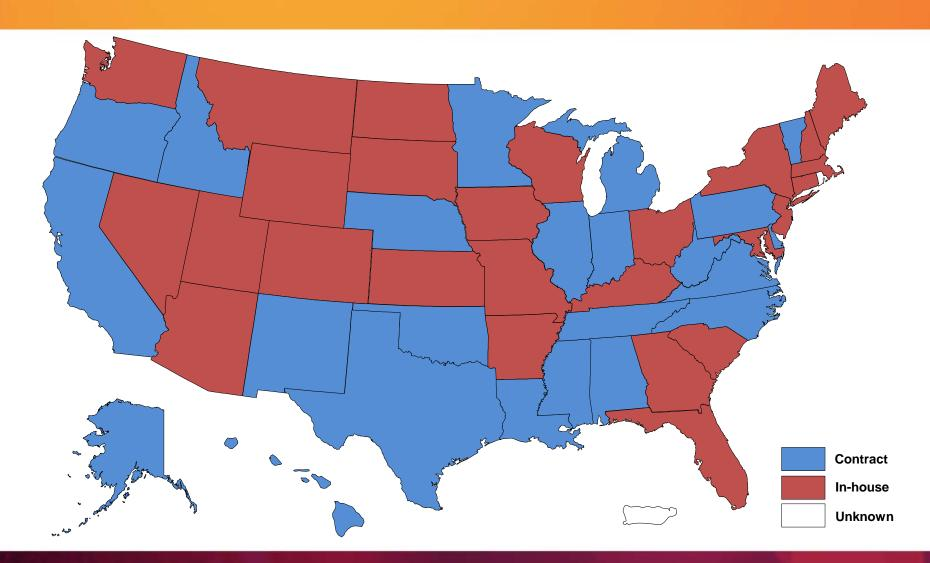


Data Collection Cycle

NHS

- 78 percent annually
- 14 percent every 2-years
- 9 percent other or unknown
- Non-NHS
 - 42 percent annually
 - 39 percent every 2-years
 - 19 percent other or unknown

Contract vs In-House



Workshop Information

Contact

Luis Rodriguez

Luis.Rodriguez@dot.gov

(404) 562-3681

Thank you for your attention

Linda Pierce
Applied Pavement Technology, Inc.

lpierce@appliedpavement.com
505.603.7993